



DMP 333P

Industrial **Pressure Transmitter**

Pressure Ports with Flush Welded Stainless Steel Diaphragm

accuracy according to IEC 61298-2: standard: 0.35 % FSO option: 0.25% FSO

Nominal pressure

from 0 ... 60 bar up to 0 ... 600 bar

Output signals

2-wire: 4 ... 20 mA 3-wire: 0 ... 10 V others on request

Special characteristics

suited for viscous and pasty media

Optional versions

- IS-version Ex ia = intrinsically safe for gases and dusts (in preparation)
- gold-plated process connection for hydrogen applications
- customer specific versions

The The pressure transmitter DMP 333P is suitable for measuring the pressure of viscous, pasty or gaseous media and for applications that require a front-flush, dead space-free process connection. Especially for hydrogen applications there is the possibility to use the process connection with gold plating. A wide range of electrical connection variants are available to enable the DMP 333P to be integrated easily and quickly in the various system configurations.

Preferred areas of use are



Plant and machine engineering

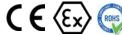


Hydrogen

Preferred used for



Viscous and pasty media









Industrial Pressure Transmitter

Input pressure range							
Nominal pressure gauge 1	[bar]	60	100	-	-	-	-
Nominal pressure absolute	[bar]	60	100	160	250	400	600
Overpressure	[bar]	210	210	600	1000	1000	1000
Burst pressure ≥	[bar]	1000	1000	1000	1250	1250	1800
¹ measurement starts with ambient pressure							

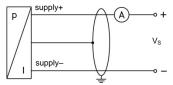
Output signal / Supply							
Standard	2-wire: 4 20 mA / V _S = 8 32 V _{DC}						
Option IS-protection	2-wire: $4 20 \text{ mA} / V_S = 10 28 V_{DC}$ (in preparation)						
Options 3-wire	3-wire: $0 \dots 10 \text{ V}$ / $V_S = 14 \dots 30 \text{ V}_{DC}$						
Performance							
Accuracy ²	standard: ≤ ± 0.35 % FSO						
7.1004.409	option: $\leq \pm 0.25 \%$ FSO						
Permissible load	current 2-wire: $R_{max} = [(U_B - U_{B min}) / 0.02 \text{ A}] \Omega$ voltage 3-wire: $R_{min} = 10 \text{ k}\Omega$						
Influence effects	supply: 0.05 % FSO / 10 V load: 0.05 % FSO / kΩ						
Long term stability	≤ ± 0.1 % FSO / year at reference conditions						
Response time	2-wire: ≤ 10 msec 3-wire: ≤ 3 msec						
² accuracy according to IEC 61298-2 – lin	nit point adjustment (non-linearity, hysteresis, repeatability)						
Thermal effects (Offset and Span)							
Tolerance band	≤±0.75 % FSO						
In compensated range	-20 80 °C						
Permissible temperatures medium: -40 125 °C							
	electronics / environment: -40 85 °C						
	storage: -40 100 °C						
Electrical protection							
Short-circuit protection	permanent						
Reverse polarity protection	no damage, but also no function						
Electromagnetic compatibility	emission and immunity according to EN 61326						
Mechanical stability							
Vibration according to DIN EN 60068-2-6	20 g RMS / 10 2000 Hz						
Shock according to DIN EN 60068-2-27	500 g / 1 msec half sine						
Filling fluids							
Standard	silicone oil						
	others on request						
Materials							
Housing Onting and tight housing	stainless steel 1.4404 (316 L)						
Option compact field housing	stainless steel 1.4301 (304);						
cable gland M12x1.5, brass, nickel plated (clamping range 2 8 mm)							
Pressure port standard: stainless steel 1.4404 (316 L) option: stainless steel 1.4404 (316 L), golden							
	others on request						
Diaphragm	standard: stainless steel 1.4435 (316 L)						
	option: stainless steel 1.4435 (316 L), golden						
	others on request						
Seals	FKM						
	others on request						
Media wetted parts pressure port,							
	seal,						
diaphragm							

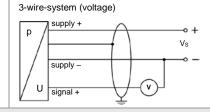
Industrial Pressure Transmitter

Explosion protection (only for 4 20 mA / 2-wire) in preparation				
Approvals DX19-DMP 333P	IBExU 10 ATEX xxxx X zone 0: II 1G Ex ia IIC T4 Ga; zone 20: II 1D Ex ia IIIC T 135°C Da			
Safety technical maximum values	U_i = 28 V, I_i = 93 mA, P_i = 660 mW, $C_i \approx 0$ nF, $L_i \approx 0$ μ H, the supply connections have an inner capacity of max. 27 nF to the housing			
Permissible temperatures for environment	in zone 0: -20 60 °C with p _{atm} 0.8 up to bis 1.1 bar in zone 1: -20 70 °C			
Connecting cables (by factory)	cable capacitance: signal line/shield also signal line/signal line: 160 pF/m cable inductance: signal line/shield also signal line/signal line: 1μH/m			
Miscellaneous				
Current consumption	signal output current: max. 25 mA signal output	t voltage: max. 7 mA		
Weight	min. 200 g (depending on process connection)			
Installation position	any (standard calibration in a vertical position with the pressure port connection down)			
Operational life	100 million load cycles			
CE-conformity	EMC Directive: 2014/30/EU			
ATEX Directive	2014/34/EU			
Minima alia annonea				

Wiring diagrams

2-wire-system (current)

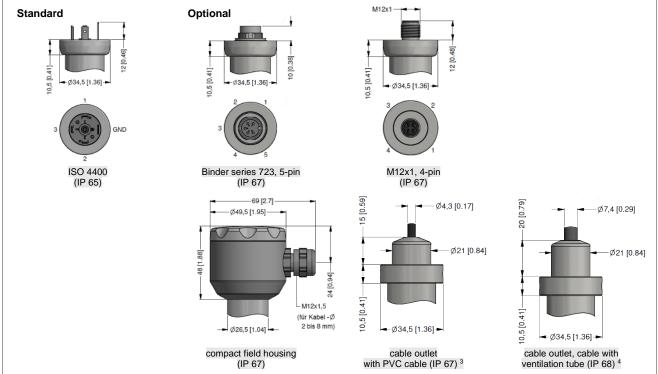




Pin configuration			
Electrical connection			

Electrical connection	ISO 4400	Binder 723 (5-pin)	M12x1 / metal (4-pin)	compact field housing	cable colours (IEC 60757)
Supply +	1	3	1	IN +	WH (white)
Supply –	2	4	2	IN –	BN (brown)
Signal + (only 3-wire)	3	1	3	OUT +	GN (green)
Shield	ground pin 🚇	5	4	⊕	GNYE (green-yellow)

Electrical connections (dimensions mm / in)



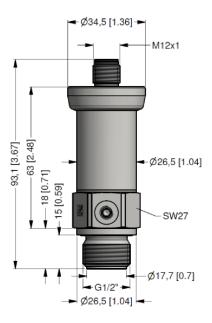
universal field housing stainless steel 1.4404 (316 L) with cable gland M20x1.5 (ordering code 880) and other versions on request

³standard: 2 m PVC cable without ventilation tube (permissible temperature: -5 ... 70°C)

 $^{^{\}rm 4}$ different cable types and lengths available, permissible temperature depends on kind of cable

© 2025 BDISENSORS GmbH - The specifications given in this document represent the state of engineering at the time of publishing. We reserve the right to make modifications to the specifications and materials.

Mechanical connection (dimension mm / in)



G1/2" flush DIN 3852

⇒ metric threads and other versions on request

BD SENSORS
pressure measurement



Ordering code DMP 333P **DMP 333P** Pressure 5 4 C 5 4 D gauge absolute Input [bar] 60 6 0 0 2 100 1 0 0 3 1 6 0 3 2 5 0 3 4 0 0 3 6 0 0 3 9 9 9 9 160 250 400 600 customer consult Output 4 ... 20 mA / 2-wire 1 0 ... 10 V / 3-wire 3 intrinsic safety 4 ... 20 mA / 2-wire Ε in preparation customer consult Accuracy 0.35 % FSO standard: 3 option: 0.25 % FSO 2 customer 9 consult Electrical connection 1 0 0 2 0 0 male and female plug ISO 4400 male plug Binder series 723 (5-pin) T A 0 M 1 0 cable outlet with PVC-cable (IP67) 2 male plug M12x1 (4-pin) / metal М compact field housing 8 5 0 stainless steel1.4301 (304) 9 9 9 customer consult Mechanical connection G1/2" DIN 3852 with Z 0 0 flush diaphragm 9 9 9 customer consult stainless steel 1.4435 (316L) stainless steel 1.4435 (316L), golden G 9 customer consult FKM customer 9 consult Filling fluid silicone oil 1 customer 9 consult Special version standard 0 0 0 customer 9 9 9 consult

22.01.2024

reserve the right to make modifications to the specifications and materials.

time of publishing. We

BD|SENSORS GmbH - The specifications given in this document represent the state of engineering at the

¹ measurement starts with ambient pressure

² standard: 2 m PVC cable without ventilation tube (permissible temperature: -5 ... 70 °C); others on request